

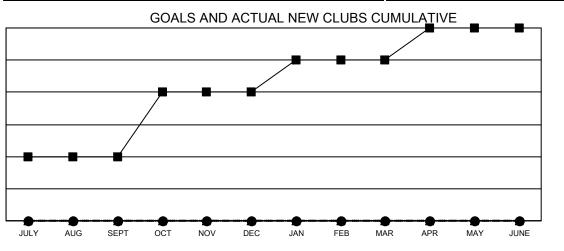
GAT MONTHLY MEMBERSHIP PROGRESS REPORT

Multiple District 3

LOCATION: OKLAHOMA

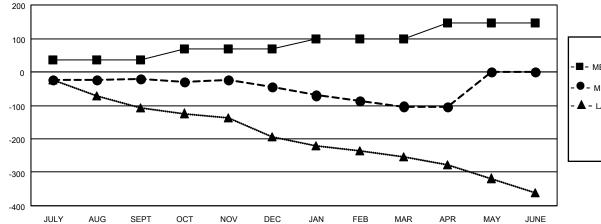
Results as of: 4/30/2022

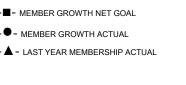
Clubs				Members			
	RESULTS FOR	R 2021-2022		RESULTS FOR 2021-2022			
QUARTER	NEW CLUB GOAL	NEW CLUBS	DROPPED CLUBS	QUARTER	MEMBER GROWTH NET GOAL	MEMBER GROWTH ACTUAL	DROPPED MEMBERS ACTUAL (including transfers)
JULY/AUG/SEPT	2	0	1	JULY/AUG/SE	PT 35	78	83
OCT/NOV/DEC	2	0	2	OCT/NOV/DEC	c 35	78	99
JAN/FEB/MAR	1	0	1	JAN/FEB/MAR	28	103	133
APR/MAY/JUNE	1	0	0	APR/MAY/JUN	IE 48	18	18



- ■ CURRENT YEAR GOALS FOR NEW CLUBS
- - CURRENT YEAR ACTUAL NEW CLUBS
- ▲ LAST YEAR ACTUAL NEW CLUBS

GOALS AND ACTUAL MEMBERS CUMULATIVE





	76 CLUBS OF 143 ADDED 1 OR	GENDER DISTRIBUTION		
	MORE NEW MEMBERS	MALE 2,097 (66.44		
		FEMALE	1,059 (33.56%)	
		NON BINARY	0 (0.00%)	
43		PREFER NOT TO ANSWER 0 (0.00%)		
37			426	
253	CLICK HERE FOR CUMULATIVE	TOTAL FAMILY UNIT MEMBERS 4.		
333	MEMBERSHIP DATA	FAMILY MEMBERS PAYING HAL DUES	F 215	
	37 253	43 43 37 253 <u>CLICK HERE FOR CUMULATIVE</u>	MORE NEW MEMBERS MALE FEMALE NON BINARY 43 PREFER NOT TO ANSWER 37 TOTAL FAMILY UNIT MEMBERS 253 CLICK HERE FOR CUMULATIVE. MEMBERSHIP DATA FAMILY MEMBERS PAYING HAL	